FORMBASE FURNITURE 2024

GYM EQUIPMENT



ActivSoft Springboard & Soft Box



The Activsoft Springboard and Soft Box can be used alone or in combination with each other. Both items are manufactured from lightweight polyethylene foam with a soft vinyl cover. The Soft Box has 3 sections which seperate easily. Ideal for numerous conditioning activities and a great confidence booster.

| CODE | DESCRIPTION | SIZE IN MM | WEIGHT | PRICE |
|------------|-------------|----------------------|--------|---------|
| S24GYM6001 | Springboard | 1200L x 1000W x 500H | 8.75kg | £189.50 |
| S24GYM6002 | Soft Box | 915L x 880W x 915H | | £518.75 |

• Soft Box top width: 330mm, each section is 305mm high








These popular wedges are designed to assist with forward and backward rolls, they feature feeler strips to guide hand or feet positions when used for training or conditioning exercises.

| CODE | DESCRIPTION | SIZE IN MM | PRICE |
|------------|--------------------|---------------------|---------|
| S24GYM6003 | Small Wedge - Blue | 914L x 457W x 457H | £121.75 |
| S24GYM6004 | Large Wedge - Red | 1200L x 610W x 762H | £277.75 |



ActivSoft Beams



Practise your balancing skills on the ActivSoft Beam manufactured with cross linked foam covered in soft vinyl. This gives a firm but comfortable surface for younger children. The Segmented Beam is supplied in 600mm sections with hook and loop strips at each end so that the beam length can be varied. Supplied as a set of 6 sections, giving a total length of 3600mm, and packed in a lightweight holdall for ease of transport.

| CODE | DESCRIPTION | SIZE IN MM | WEIGHT | PRICE |
|------------|----------------|----------------------------|--------|---------|
| S24GYM6005 | Beam | 2500L x 240W x 80H | 2.9kg | £163.00 |
| S24GYM6006 | Segmented Beam | 3600L x 200W x 100W x 480H | 3.5kg | £308.95 |





A junior Bar Box incorporating colour as encouragement for younger children. Manufactured with timber uprights, brightly coloured steel bars, and a comfortable padded vinyl top. The 1240mm long x 640mm wide top is large enough for a huge range of activities and movements.

| CODE | DESCRIPTION | SIZE IN MM | WEIGHT | PRICE |
|------------|--------------|----------------------|--------|---------|
| S24GYM6007 | ActivBar Box | 1240L x 1020W x 680H | 36kg | £490.25 |

Overall top dimensions: 1240L x 640W





ActivStool

Constructed from powder coated steel with a timber top, these stools can be used in the traditional way, or with linking items of equipment for a range of agility exercises. The stools have bars on three sides, with the fourth side clear in order to enable stacking for storage.

| CODE | DESCRIPTION | SIZE IN MM | WEIGHT | PRICE |
|------------|-------------|--------------------|--------|---------|
| S24GYM6008 | Small Stool | 540L x 520W x 300H | 5.39kg | £97.95 |
| S24GYM6009 | Large Stool | 650L x 600W x 460H | 6.14kg | £100.50 |






ActivTrestle

Manufactured from robust powder coated 25mm diameter steel with non marking rubber feet for stability. Bars on three sides for the attachment of linking equipment while the fourth side is free to enable stacking. Painted in 'traffic light' colours of red, amber and green.

| CODE | DESCRIPTION | SIZE IN MM | PRICE |
|------------|----------------------------------|-------------------|---------|
| S24GYM6010 | Green | 600H | £117.75 |
| S24GYM6011 | Amber | 900H | £167.25 |
| S24GYM6012 | Red | 1200H | £240.00 |
| S24GYM6013 | Set of 3 - Green, Amber & Red | 600Н, 900Н, 1200Н | £431.25 |



ActivAgility Planks




This ActivAgility range of junior agility and linking equipment is sure to encourage children with its bright colours and innovative additions. Manufactured from natural timber from sustainable sources, These planks have battens with non marking rubber pads at each end allowing for a variety of linking options. Available in 4 options as shown.

| CODE | DESCRIPTION | SIZE IN MM | WEIGHT | PRICE |
|------------|-------------|--------------------|--------|---------|
| S24GYM6014 | ActivDome | 1830L x 210W x 90H | 7.39kg | £156.95 |
| S24GYM6015 | ActivBlock | 1830L x 210W x 90H | 6.11kg | £174.95 |
| S24GYM6016 | ActivFoot | 1830L x 210W x 90H | 6.28kg | £149.95 |
| S24GYM6017 | ActivSnake | 1830L x 210W x 90H | 6.28kg | £151.00 |



ActivAgility Linking Equipment



Versatile linking equipment which can be used alone or to link and bridge other pieces of the Activ range. All manufactured from natural timber from sustainable sources, with powder coated steel feet, hooks and rungs, and large rubber bungs for stability. The graphics add interest as well as using colours and numbers for cross curricular activities.

The blue powder coated steel trolley provides a storage and transport solution for linking equipment in one trolley. The large non marking wheels, two of which are braked, provide easy manoeuvrability and it has four compartments. The trolley can be used for most items of linking equipment such as planks, ladders, poles etc.

| CODE | DESCRIPTION | SIZE IN MM | WEIGHT | PRICE |
|------------|-----------------|---------------------|--------|---------|
| S24GYM6018 | Ladder | 1830L x 360W x 100H | 7.75kg | £287.75 |
| S24GYM6019 | ActivSpot Beam | 1930L x 225W x 100H | 6.51kg | £181.25 |
| S24GYM6020 | ActivSnake Beam | 1930L x 225W x 100H | 8.7kg | £216.75 |
| S24GYM6021 | Trolley | 1630L x 480W x 490H | 10kg | £234.25 |

- ActivSpot timber beam measures: 1830L x 100W
- ActivSnake timber beam measures: 1830L x 140W



ActivSpot Beam



ActivAgility Set 1

These sets of Agility Equipment have been carefully chosen to enable the teaching of a wide variety of movement, balance and agility skills.

Set 1 comprises:

- 1 x ActivBar Box.
- 1 x ActivStool Small,
- 1 x ActivStool Large,
- 1 x ActivLadder,
- 1 x ActivSpot Beam,
- 1 x ActivSnake Plank.

| CODE | DESCRIPTION | PRICE |
|------------|------------------|----------|
| S24GYM6022 | Set 1 - 6 pieces | £1293.95 |





ActivAgility Set 2

These sets of Agility Equipment have been carefully chosen to enable the teaching of a wide variety of movement, balance and agility skills.

Set 2 comprises:

- 1 x ActivStool Small,
- 1 x ActivStool Large,
- 1 x ActivFoot Plank,
- 1 x ActivSpot Beam,
- 1 x ActivLadder,
- 1 x ActivTrestle Amber,
- 1 x ActivTrestle green.

| CODE | DESCRIPTION | PRICE |
|------------|------------------|----------|
| S24GYM6023 | Set 2 - 7 pieces | £1072.50 |





ActivAgility Set 3

These sets of Agility Equipment have been carefully chosen to enable the teaching of a wide variety of movement, balance and agility skills.

Set 3 comprises:

- 1 x ActivBar Box,
- 1 x ActivLadder,
- 1 x ActivSnake Beam,
- 1 x ActivDome Plank,
- 1 x ActivBlock Plank,
- 1 x Linking Equipment Trolley.

| CODE | DESCRIPTION | PRICE |
|------------|------------------|----------|
| S24GYM6024 | Set 3 - 6 pieces | £1603.25 |



Agility Tables



A range of very robust powder coated steel framed agility tables with colour coded upholstered and generously padded tops, providing a range of options for use with linking and bridging apparatus. Non marking rubber feet for stability. Available individually, or in sets:

| CODE | DESCRIPTION | SIZE IN MM | PRICE |
|------------|-----------------------|---------------------|----------|
| S24GYM6025 | Orange | 430L x 400W x 300H | £111.25 |
| S24GYM6026 | Purple | 510L x 400W x 460H | £127.25 |
| S24GYM6027 | Yellow | 610L x 400W x 610H | £143.50 |
| S24GYM6028 | Blue | 710L x 400W x 760H | £194.50 |
| S24GYM6029 | Green | 810L x 400W x 910H | £227.25 |
| S24GYM6030 | Red | 910L x 400W x 1070H | £252.75 |
| S24GYM6031 | Set of 6 with Trolley | | £1025.75 |









Linking Equipment

A range of durable and robust powder coated steel linking pieces which can be used with trestles, agility tables, climbing frames and more, providing bridging and entry or exit points. There are coated hooks at each end of the equipment with additional safety clips to ensure safe attachment to other

| S24GYM6036 L | Parallel Bars - Red Linking Beam - Red | 2130L x 455W 2130L x 100W - 225W | £131.25 |
|--------------|---|-------------------------------------|---------|
| | inking Beam - Red | 2130L v 100W - 225W | |
| S24GYM6037 L | | 2130L X 100VV - 223VV | £149.95 |
| | inking Ladder - Red | 2130L x 350W | £160.50 |
| S24GYM6038 C | Cat Ladder - Red | 2130L x 240W | £159.75 |
| S24GYM6039 S | Single Pole - Red | 2130L x 25D | £121.25 |
| S24GYM6040 5 | Piece Set - Red | 2130L | £672.50 |
| S24GYM6041 T | rolley | 1630L x 480W x 490H | £234.25 |
| | | | |
| | | | |



Ladder

Cat Ladder

Single Pole

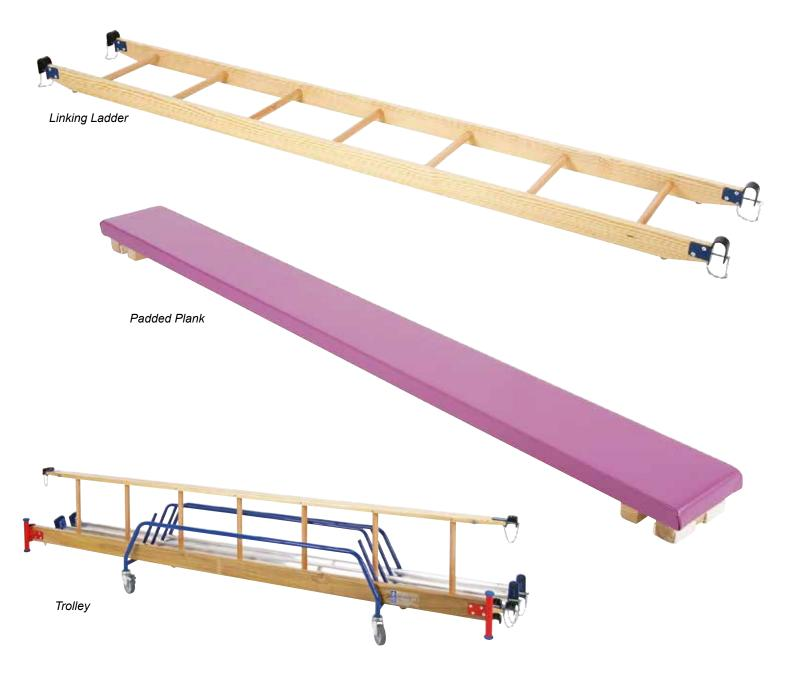
Linking Beam

Timber Linking Equipment



Particularly suited for primary school use this range of linking equipment is constructed without side rails to reduce weight, and with timber battens at each end. The battens are fitted with non marking rubber pads for extra stability. The planks can be used to bridge between equipment or as an entry or exit to other pieces of equipment and the Agility Planks have hooks on both ends and side rails at each side to provide additional strength.

| CODE | DESCRIPTION | SIZE IN MM | PRICE |
|------------|-----------------------|---------------------|---------|
| S24GYM6042 | Timber Plank | 1830L x 205W | £128.75 |
| S24GYM6043 | Timber Plank | 2130L x 205W | £134.25 |
| S24GYM6044 | Timber Slide | 1830L x 250W | £161.25 |
| S24GYM6045 | Timber Slide | 2130L x 250W | £182.25 |
| S24GYM6046 | Timber Storming Plank | 1830L x 205W | £167.25 |
| S24GYM6047 | Timber Storming Plank | 2130L x 205W | £177.50 |
| S24GYM6048 | Timber Agility Plank | 2130L x 250W | £204.75 |
| S24GYM6049 | Timber Linking Ladder | 2130L x 250W | £218.50 |
| S24GYM6050 | Padded Timber Plank | 2130L x 210W | £189.25 |
| S24GYM6051 | Trolley | 1630L x 480W x 490H | £234.25 |





Agility Set 1

Agility Sets combining linking and agility pieces to enable the teaching of various gymnastic skills to a range of age groups and abilities. The pieces can be used individually, combined with others in the set, or with other equipment. Manufactured in powder coated steel and natural timber from sustainable sources, with well padded table tops.

Set 1 comprises:

- 1 x Agility Table, height 910mm
- 1 x Agility Table, height 760mm
- 1 x Timber Slide, length 1830mm
- 1 x Timber Storming Plank, length 2130mm
- 1 x Linking Beam which can also be used floor standing, length 2130mm

| CODE | DESCRIPTION | PRICE |
|------------|------------------|---------|
| S24GYM6052 | Set 1 - 5 pieces | £788.95 |





1 Agility Set 2

Set 2 comprises:

- 1 x Agility Table, height 760mm
- 1 x Agility Table, height 910mm
- 1 x Trestle, height 1220mm
- 1 x Trestle, height 910mm
- 1 x Cat Ladder, length 2130mm
- 1 x Parallel Bars, length 2130mm
- 1 x Timber Storming Plank, length 2130mm
- 1 x Linking Ladder, length 2130mm
- 1 x Timber Slide, length 1830mm
- 1 x Linking Beam which can also be used as a freestanding beam, length 2130mm

| CODE | DESCRIPTION | PRICE |
|------------|-------------------|----------|
| S24GYM6053 | Set 2 - 10 pieces | £1403.50 |





1 Agility Set 3

A large and colourful comprehensive set of equipment which can be used in numerous configurations

Set 3 comprises:

- 1 x Set of 6 Agility Tables (300, 460, 610, 760, 910, 1070mm)
- 1 x Set of Coloured Trestles (610, 910, 1220mm)
- 2 x Timber/Steel Linking Beams, length 2130mm
- 1 x Timber Slide, length 1830mm
- 1 x Timber Storming Plank, length 2130mm
- 1 x Padded Timber Plank, length 2130mm
- 1 x Linking Parallel Bars, length 2130mm
- 2 x Timber Planks, length 2130mm
- 1 x Linking Cat Ladder, length 2130mm
- 1 x PFE040 Linking Ladder, length 2130mm

| CODE | DESCRIPTION | PRICE |
|------------|-------------------|----------|
| S24GYM6054 | Set 3 - 19 pieces | £2525.25 |







Designed primarily for school use this bench is a lighter and more economic alternative to the Traditional Balance Bench. Manufactured from selected natural timbers from sustainable sources, this bench is made without side rails to minimise weight, and has a 100mm balance rail on the underside enabling use when inverted. Non-marking rubber feet are fitted for stability and non-marking rubber buttons on the top to prevent damage to both the bench top and the floor. Wooden batten affixed at one end to allow attachment to other items. Available in natural with a clear varnish finish, or in team colours with the colour applied in the form of colour stain and varnish which does not chip or crack. Tested to BS EN913.

| CODE | DESCRIPTION | SIZE IN MM | WEIGHT | PRICE |
|------------|---------------|---------------------|--------|---------|
| S24GYM6055 | Natural Bench | 2000L x 330W x 340H | 14kg | £248.25 |
| S24GYM6056 | Red Bench | 2000L x 330W x 340H | 14kg | £273.50 |
| S24GYM6057 | Green Bench | 2000L x 330W x 340H | 14kg | £273.50 |
| S24GYM6058 | Blue Bench | 2000L x 330W x 340H | 14kg | £273.50 |
| S24GYM6059 | Yellow Bench | 2000L x 330W x 340H | 14kg | £273.50 |

· Bench top is 240mm wide





This bench is skilfully crafted from selected kiln dried pine from sustainable sources, with each bench leg jointed into the bench top and the bench foot while the balance rail is dovetail jointed to the leg, producing a bench with optimum structural stability. Hardwood fillets are inserted into the bench tops to prevent splitting. Hardwearing non-marking rubber feet provide stability and protect the floor, and rubber buttons on the 29mm thick top provide protection when the bench is inverted enabling a 100mm balance rail on the underside.

Durable nylon hooks enable the bench to be attached securely to other equipment or climbing frames. The bench is also available with castors for ease of movement (the castors engage only when the opposite end of the bench is lifted).

| CODE | DESCRIPTION | SIZE IN MM | WEIGHT | PRICE |
|------------|-----------------|---------------------|--------|---------|
| S24GYM6060 | No hooks | 1830L x 340W x 330H | 11kg | £260.50 |
| S24GYM6061 | Hooks one end | 1830L x 340W x 330H | 11kg | £278.25 |
| S24GYM6062 | Hooks both ends | 1830L x 340W x 330H | 11kg | £295.75 |
| | | r | | |
| S24GYM6063 | No hooks | 2670L x 340W x 330H | 17kg | £371.25 |
| S24GYM6064 | Hooks one end | 2670L x 340W x 330H | 17kg | £390.95 |
| S24GYM6065 | Hooks both ends | 2670L x 340W x 330H | 17kg | £410.75 |
| | | | | |
| S24GYM6066 | No hooks | 3350L x 340W x 330H | 24kg | £434.25 |
| S24GYM6067 | Hooks one end | 3350L x 340W x 330H | 24kg | £453.95 |
| S24GYM6068 | Hooks both ends | 3350L x 340W x 330H | 24kg | £473.75 |

Bench top is 252mm wide



Traditional Vaulting Boxes

A range of traditional Vaulting boxes constructed using timber from sustainable sources with generously padded tops covered in high quality durable canvas. Fully interlocking corner blocks fitted into each section ensure that the boxes are secure and rigid in use. Available with or without a foot lever operated wheeling device (please note that to retro fit this is an expensive option as it requires factory fitting).

| CODE | DESCRIPTION | SIZE IN MM | PRICE |
|------------|---------------------------------|------------|----------|
| S24GYM6069 | 4 Sections | 1020H | £1020.50 |
| S24GYM6070 | 4 Sections with wheeling device | 1020H | £1275.75 |
| S24GYM6071 | 5 Sections | 1270H | £1206.25 |
| S24GYM6072 | 5 Sections with wheeling device | 1270H | £1461.50 |

Top measures 1370L x 450W







Traditional Bar Boxes

Traditional timber Bar Box with rungs which enable either easier access to and from the top and make it suitable for the addition of linking equipment. The well padded top is covered in high quality durable canvas. A built in platform is provided on the 2 section and 3 section bar boxes and it is available with or without castors for easy transportation.

| CODE | DESCRIPTION | SIZE IN MM | PRICE |
|------------|-------------------------|----------------------|----------|
| S24GYM6073 | 2 sections | 1260L x 825W x 910H | £829.50 |
| S24GYM6074 | 2 sections with Castors | 1260L x 825W x 910H | £1024.50 |
| S24GYM6075 | 3 sections | 1260L x 912W x 1070H | £927.50 |
| S24GYM6076 | 3 sections with Castors | 1260L x 912W x 1070H | £1126.25 |

Top measures 1380L x 450W



1 Chipfoam Mats



These tough, economical all purpose gym mats are constructed from 145kg/m3 high density chipfoam covered in heavy duty flame resistant PVC fabric overlapping the base. Superior reinforced latex anti slip base. All corners are welded and sealed. Flame retardant to BS 1892:2003 High Hazard Classification (Ignition Source 5) and manufactured in accordance with BS12503-3 2001

| CODE | DESCRIPTION | SIZE IN MM | PRICE |
|------------|--------------|---------------------|---------|
| S24GYM6077 | Chipfoam Mat | 1200L x 910W x 25H | £66.50 |
| S24GYM6078 | Chipfoam Mat | 1800L x 1200W x 25H | £113.75 |
| S24GYM6079 | Chipfoam Mat | 1800L x 1200W x 32H | £124.75 |













Light, rigid and easy to use, these Lightweight Mats are particularly suitable for younger children. Constructed from low density closed cell cross linked polyethylene foam, covered with heavy duty flame retardant PVC fabric. Latex anti slip base. Manufactured in accordance with BS EN 12503-3 2001 and flame retardant tested to BS EN 1892-3 2003.

| CODE | DESCRIPTION | SIZE IN MM | PRICE |
|------------|-----------------|---------------------|---------|
| S24GYM6080 | Lightweight Mat | 1200L x 910W x 25H | £68.75 |
| S24GYM6081 | Lightweight Mat | 1200L x 910W x 32H | £75.75 |
| S24GYM6082 | Lightweight Mat | 1800L x 1200W x 25H | £124.50 |
| S24GYM6083 | Lightweight Mat | 1800L x 1200W x 32H | £146.95 |

Colour options:














Designed for rolling, tumbling and general gymnastic activities, these hard wearing mats are constructed using 115kg/m3 density chipfoam enclosed in a heavy duty PVC fabric and a superior reinforced latex anti slip base. Retaining belt supplied with sizes 3.65m long and over to enable rolling for easier storage. Tested to BS1892:2003 and meets the High Hazard Classification (Ignition Source 5) and manufactured in accordance with BS12503-3 2001. Mats 2440mm and over are rolled and secured with a strap for easier storage and transport

| CODE | DESCRIPTION | SIZE IN MM | PRICE |
|------------|-------------|---------------------|---------|
| S24GYM6084 | Agility Mat | 1200L x 910W x 50H | £70.95 |
| S24GYM6085 | Agility Mat | 1800L x 1200W x 50H | £126.95 |
| S24GYM6086 | Agility Mat | 2440L x 1200W x 50H | £193.50 |
| S24GYM6087 | Agility Mat | 3050L x 1200W x 50H | £245.95 |
| S24GYM6088 | Agility Mat | 3650L x 1200W x 50H | £295.25 |
| S24GYM6089 | Agility Mat | 4570L x 1200W x 50H | £370.50 |
| S24GYM6090 | Agility Mat | 5480L x 1200W x 50H | £375.00 |
| S24GYM6091 | Agility Mat | 6100L x 1200W x 50H | £498.50 |
| | | | |

Colour options:









A smaller and lighter version of the Vertical Mat Trolley but of equally durable construction, suitable for carrying rigid or semi rigid mats sized 1.2m x 0.91m, 1m x 1m or similar. Fitted with four heavy duty non marking castors, two of which are braked. This junior trolley has a single carrying compartment with a capacity of 8-9 x 25mm thick mats. Comes in Blue only.

| CODE | DESCRIPTION | SIZE IN MM | WEIGHT | PRICE |
|------------|--------------------|---------------------|--------|---------|
| S24GYM6092 | Junior Mat Trolley | 1235L x 350W x 980H | 12kg | £291.75 |

· Internal width is 280mm





Vertical Mat Trolley

The Vertical Mat Trolley is robustly constructed from powder coated tubular steel and features two carrying compartments with a tubular central divider so providing additional support and making it easier to add or remove mats. The trolley is fitted with four heavy duty non marking swivel castors, two of which are braked for safety. Ideally suited to carry fairly rigid mats sized 2m x 1m, 1.83m x 1.2m or similar. Carrying capacity is approx 16 x 25mm thick mats.

| CODE | DESCRIPTION | SIZE IN MM | WEIGHT | PRICE |
|------------|----------------------|----------------------|--------|---------|
| S24GYM6093 | Vertical Mat Trolley | 1920L x 530W x 1210H | 42kg | £417.75 |

· Each section is 220mm wide internally





Horizontal Mat Trolley

The horizontal Mat Troley has a powder coated steel construction and is fitted with four heavy duty non marking swivel castors, two of which are braked. It comes with a large, robust wooden load deck. Suitable for storing or moving mats up to a size of 2000 L x 1000mm W or 1830 L x 1200mm W. Features a detachable handle and has a load capacity of 200kg.

| CODE | DESCRIPTION | SIZE IN MM | WEIGHT | PRICE |
|------------|------------------------|----------------------|--------|---------|
| S24GYM6094 | Horizontal Mat Trolley | 2000L x 1200W x 190H | 43kg | £320.95 |

- · Handle is 710mm High
- · Can also be used to store/transport Agility Tables



Junior Springboard



A sturdy springboard suitable for juniors and beginners, with wheels at one end for easy transport using the hand hold at the other end. Manufactured with birch ply on a powder coated steel frame, covered with antimicrobial carpet and with non marking rubber feet for stability. Max user weight approx. 45kg.

| CODE | DESCRIPTION | SIZE IN MM | WEIGHT | PRICE |
|------------|-------------|--------------------|--------|---------|
| S24GYM6095 | Junior | 700L x 400W x 130H | 6.4kg | £121.75 |



🚺 Standard Springboard



An excellent carpet covered springboard ideal for school and general institutional use. Manufactured with birch ply on a powder coated steel frame, covered with antimicrobial carpet and with non marking rubber feet for stability. Constructed to BS EN 913.

The springboard surrounds are manufactured from soft vinyl with a foam interior, and can be supplied as a single section to protect the top half of the springboard or with additional arms which give full length protection that simply attach with hook and loop.

| CODE | DESCRIPTION | SIZE IN MM | WEIGHT | PRICE |
|------------|-----------------------|----------------------|--------|---------|
| S24GYM6096 | Springboard | 1200L x 600W x 135H | 20kg | £352.95 |
| S24GYM6097 | Top Surrounds | 700L x 1000W x 130H | 2.74kg | £195.75 |
| S24GYM6098 | Full Length Surrounds | 1490L x 1000W x 130H | 4.41kg | £255.50 |



Senior Springboard



Springboard with Full Length Surrounds

Constructed from specially moulded plywood this springboard has a padded and upholstered top and is suitable for both school and club use. Manufactured with birch ply on a powder coated steel frame, covered with antimicrobial carpet and with non marking rubber feet for stability. Constructed to BS EN 913.

The springboard surrounds are manufactured from soft vinyl with a foam interior, and can be supplied as a single section to protect the top half of the springboard or with additional arms which give full length protection that simply attach with hook and loop.

| CODE | DESCRIPTION | SIZE IN MM | WEIGHT | PRICE |
|-------------|-----------------------|----------------------|--------|---------|
| S24GYM6099 | Springboard | 1200L x 600W x 180H | 21kg | £365.50 |
| S24GYM60100 | Top Surrounds | 700L x 1000W x 180H | 3.73kg | £199.50 |
| S24GYM60101 | Full Length Surrounds | 1490L x 1000W x 180H | 5.71kg | £309.75 |



1 2Traverse Panels

The 2Traverse Panels are the ideal way to introduce young people to climbing activities in safety, as travel is horizontal rather than vertical. As the Panels are installed close to the ground neither ropes nor harnesses are required and supervision does not call on any specialist skills or knowledge.

The 2Traverse Panels are manufactured from strong, thick Finnish Birch Plywood. To save installation time, all the Panels are supplied complete with the handholds already fixed by using fixing bolts and 'T' Nuts.

As the name suggests these are Traverse Panels and are designed to be installed at low level so it is important to note that the Bottom Panel/Foot Hold Panel is to be fitted no more than 200mm from ground level; this is to ensure that the top edge of the Bottom Panel/Foot Hold Panel is no more than the regulation 600mm from ground level.

These indoor/outdoor panels are manufactured from weatherproofed 18mm thick Finnish birch ply coated with a UV resistant polypropylene laminate (WBP exterior bonded to EN314-2/Class 3), which can be used with dry wipe markers to mark out routes. The distance between the two panels can be varied depending on the height of the users. Installation can be onto any solid wall. Each pair of panels is supplied with 40 pre-fitted holds, and 2 additional loose holds. The fittings supplied are for installation in brick or breeze block. The top panel measures 2400mm x 600mm (8' x 2') and the bottom panel is 2400mm x 400mm (8' x 1'4").

| CODE | DESCRIPTION | SIZE IN MM | PRICE |
|-------------|-------------------------|-------------------|----------|
| S24GYM60102 | Set of 2 Outdoor Panels | 2400L x 600W/400W | £794.50 |
| S24GYM60103 | Set of 4 Outdoor Panels | 2400L x 600W/400W | £1529.75 |

- Height of bottom board must not exceed 600mm
- · Includes wall fixing kit











FORMBASE FURNITURE

EDUCATIONAL FURNITURE CATALOGUE 2024

www.formbasefurniture.co.uk

sales@formbasefurniture.co.uk

50 Elmfield Road, Chingford, London E4 7HU

Phone: 020 8524 2162